

Dear Reader

This resource was published by the previous Children's Commissioner, Sally Holland.

Please note that the current Children's Commissioner is Rocio Cifuentes.

You can <u>read more about her on our</u> <u>website.</u>

Diolch

The Children's Commissioner for Wales' team

The Revolve Project

KS3/KS4



Comisiynydd Plant Cymru

Children's Commissioner for Wales

The Revolve Project

A lesson plan to help you think about the impact that clothing has on our environment and ways in which your school could help reduce the impact. This could be delivered to KS3/4 as a lesson or as an activity for your school council.

Before running this activity with your class you might want to think about any groups in your community that are already running re-use shops. There is not just one way of setting up a shop or scheme. Your pupils may want to join up with something that is already available or create their own.

Links to rights

- Article 12 The right to be listened to and taken seriously
- Article 15 The right to join groups and make friends
- Article 26 My family should get the money they need to help bring me up
- Article 29 The right to an education which develops my personality respect for others rights and the environment

Learning Outcomes:

- Young people will have learnt about the environmental impact of clothing production (with a focus on school uniforms).
- Young people will have the opportunity for pupilled learning to explore the impacts further
- Young people will have explored Article 12: the right to be listened to and taken seriously
- Young people will create their own action plan to create change in their school

Timing:

This activity will take 60 minutes to complete.

Resources

- <u>Video clip of Sally Holland</u>, Children's Commissioner for Wales, introducing the resource
- Positive and Negatives cards
- Film 1: Confronting High Street Shoppers with a Shocking Truth {LINK}
- Film 2: The Fashion Industry's Shocking Environmental Impact on the Aral Sea {LINK}
- Big Ideas Hand-out

The Revolve Project

Introduction:

- Explain to pupils that the Children's Commissioner for Wales has been working with schools in Wales to start "The Revolve Project"

 a uniform re-use scheme. The Revolve Project hopes to encourage young people across Wales to re-use their school uniforms. The Children's Commissioner for Wales recently consulted with Children and Young people about the extra costs of the school day; school uniform was the most commonly mentioned burden on families' school-related finances. If the Revolve Project is successful it will also help to reduce the cost of school uniform for pupils in your school. Pupils may want to consider other items of clothing that cost money like PE kits or prom outfits.
- Show pupils the video of the Children's Commissioner for Wales, Sally Holland, introducing the resource.
- Begin the session by playing a game called "Guestimates", this game involves each group coming up with a "Guestimate" to the question you pose. For the first question, ask the class to guess how many pets the class owns collectively. Write each group's guess on the board. Then ask each pupil how many pets they own and keep a tally.

For the second question, ask the groups to think about how many school t-shirts they think the average pupil would own from Year 7 to Year 9. Write each group's guess up on the board, and as a class come to an agreement of the average number of t-shirts and tell the class you will come back to that figure later on in the lesson.

Main:

- Ask pupils to get into small working groups. Give each group a pack of "Positives and Negatives" cards. Tell the class that in the pack there are pictures and descriptions of four of the most common materials used to make clothes. Ask pupils to match the materials with their photo and with what they think the negative and positive of each material is.
- Ask groups to feedback their answers and reveal the correct answers. Ask pupils if they found anything surprising? Follow that up by explaining that today you will be focusing on the environmental impact growing cotton has.
- Show the first video which explains the amount of water it takes to grow items made of cotton. If anyone has any questions about how cotton is grown, you could also run the **Tale of a T-shirt** activity (In the KS2 activity on our website)
- Ask young people to feedback their views on the first film.

The Revolve Project

 Before showing video two explain that in the clip reporter Stacey Dooley has travelled to Central Asia to the Aral Sea. The Aral Sea was once the fourth-largest lake in the world. In the 1960s the main river feeding the lake was diverted to grow cotton, since then the Aral Sea has been slowly disappearing.

During the clip Stacey Dooley drives onto what was once the sea bed, and we see the devastating effects it has had. Show the group video two.

- Feedback young people's thoughts on the video.
- After showing both films, ask young people to revisit their class "Guestimate" of how many t-shirts an average pupil would use in 3 years. Tell pupils that it is estimated that it takes 2,720 litres of water to grow the cotton for one t-shirt. That's 3 years' worth of drinking water for one person. Ask pupils to work out how many litres of water it would take to make their guestimate figure.

Finish:

 Hand out the Big Ideas Template to groups and ask them to work together to complete them. Ask young people to feedback their ideas and use the ideas to create an action plan to get the Revolve Project in your school. Share your action plan with us by completing the survey on the next page. You could also share your action plan or your completed shop with us on Twitter, Facebook or Instagram.

Follow on activity:

Pupils who are interested in running the Revolve Project could have the opportunity to write business cases and risk assessments.

Follow on activity:

Pupils could do one of the following; create an information sheet about how cotton is produced, make a poster to encourage other pupils to join the project, create a newspaper article about the Aral Sea.

Follow on activity:

The Aral Sea - pupils may wish to learn more about the Aral Sea, and the effects it has had on local people. There are lots of good videos on the Aral Sea made by the BBC. There are also videos to show the positive changes local people are making.

Share with us

Scan this QR code to complete a short survey about how you've found our resource and if it has helped your school.



Positives and Negatives cards






NEGATIVE

It needs a lot of water to grow and is normally found in areas where there isn't a lot of water.

POSITIVE

It can be recycled without chemicals.






POSITIVE

It needs less washing than other fabrics.

NEGATIVE

Making it uses lots of land to farm animals.






POSITIVE

It is cool in the summer and warm in the winter.

NEGATIVE

It is expensive to create.





POSITIVE

It doesn't need a lot of water.

NEGATIVE

When you wash this material, tiny bits of plastic enter the rivers and seas.

The idea behind The Revolve Project is to set up a uniform re-use scheme in your school. Use this sheet to help you plan your project

You may think that a shop in your community is a better option for your school, if this is the case you might want to consider the following questions.

If you think a shop in your community is the best idea is there anywhere that already does this?

How could your school help them to have more uniforms or other school items?

Who would you need to contact and who could help you with this?

How can you get over any barriers you identified? What will you call your shop?

Where will you put your shop, in school or somewhere else?

Why is Sally Holland's "Revolve Project" important?

What information will you share with pupils in your school?

Who would be interested in your shop?

Who will run your shop?

Who will support your shop?

How will you get the uniforms?

What are the barriers to a successful shop?